

Show report

2024







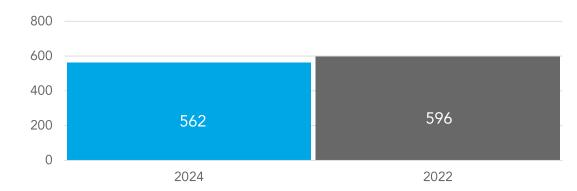
This year, 562 exhibitors present their products and services on a net exhibition area of 27.237m² to 34.781 interested visitors.

Visitors

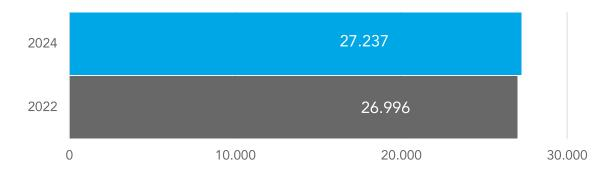




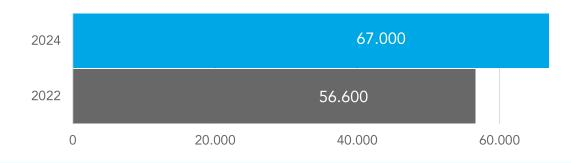
Exhibitors



Net exhibition area in m²




Gross exhibition area in m²











Visitor survey

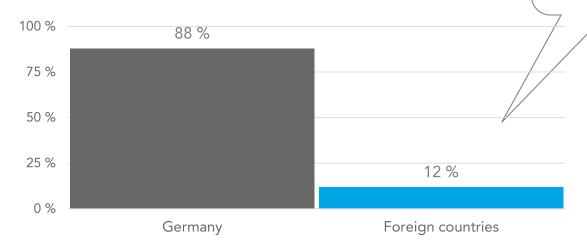


Visitor survey – Catchment area

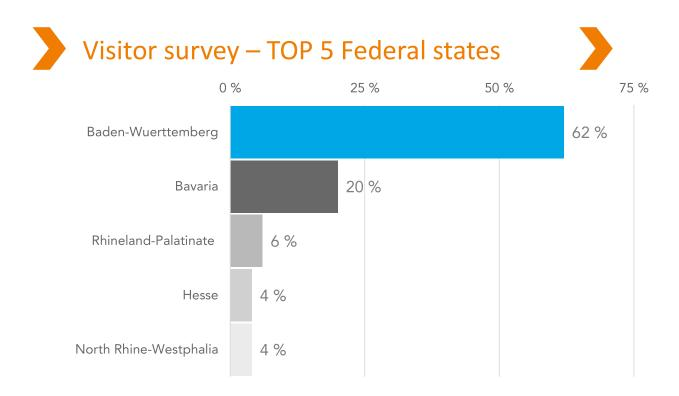


The foreign share of südback is 182%. Most visitors come frome Austria, Swizerland, Poland, Italy and the netherlands.

International Share



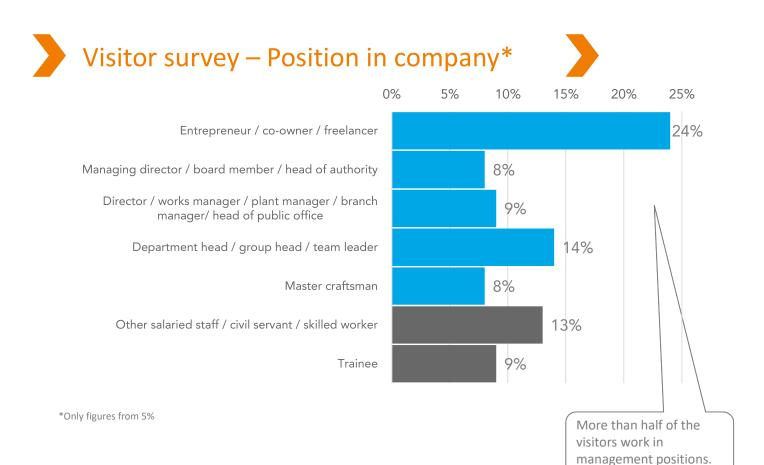




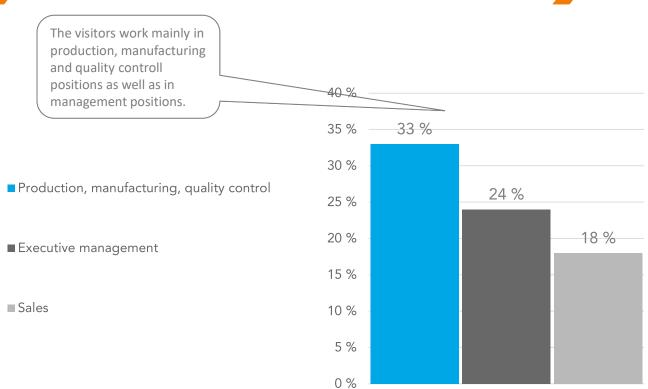
Visitor survey – Economic sector TOP 4* 50 % 44 % 44% of the visitors come from the sector Baker's and confectioner's trade. ■ Baker's and confectioner's trade ■ Baker's trade only 25 % 19 % ■ Bread and baking industry 15 % 12 % ■ Café, Coffee Shop 0 %

*Multiple choice





Visitor survey – Area of responsibility TOP 3

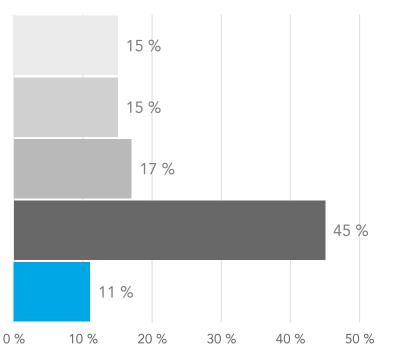






Visitor survey – Branches or sales outlets





More than 25 branches or sales outlets

10 to 25 branches or sales outlets

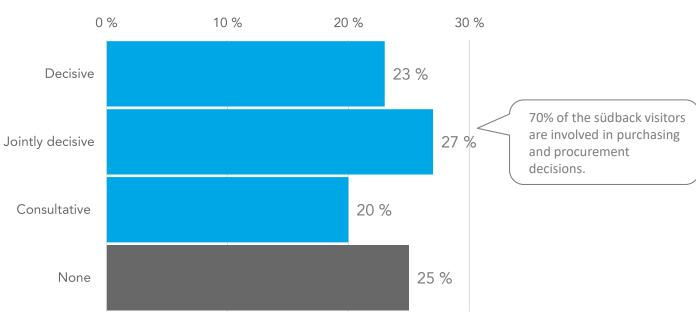
4 to 9 branches or sales outlets

1 to 3 branches or sales outlets

No other branches or sales outlets

Visitor survey – Decisiton-making competency*





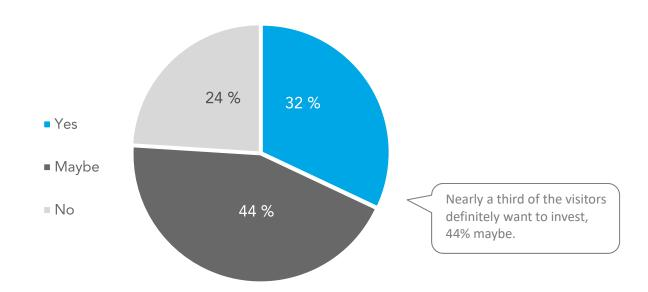
^{*}Difference to 100% = Pupil / student / not working





Visitor survey – Intention to invest / purchase

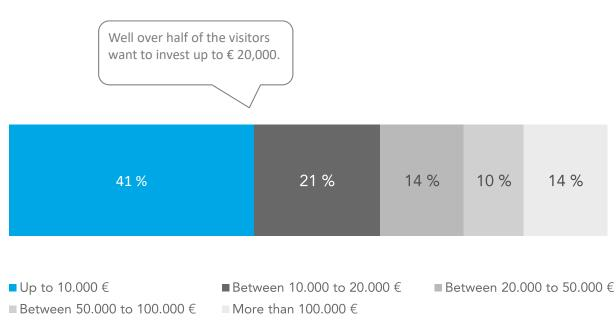






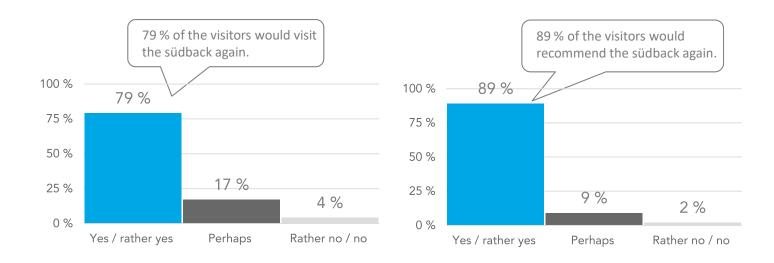
Visitor survey – Investment volume





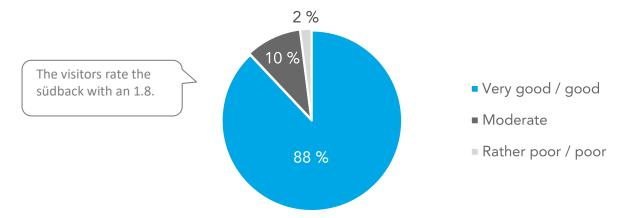


Visitor survey – Intention to re-visit and recommend



Visitor survey – General assessment



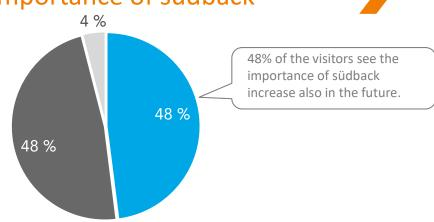


>

Visitor survey – Importance of südback




- Importance will increase
- Importance will remain the same
- Importance will decrease







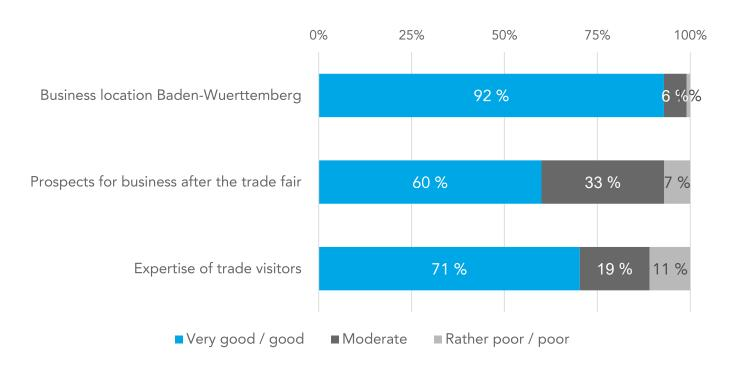


Exhibitor survey

>

Exhibitor survey – Assessment of business success

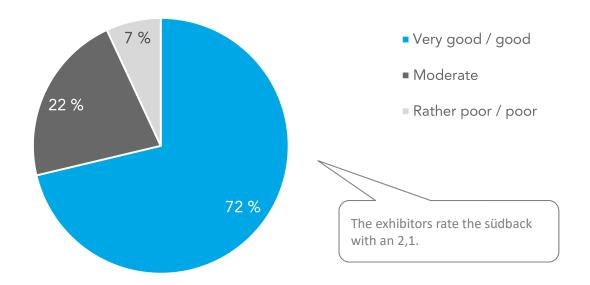






Exhibitor survey – General assessment







Exhibitor survey – Intention of recommendation



